

Product type	DONE WATERPROOF LED DRIVER		
Product series	DL-30W-MPC	REV.	1.0

# 广东东菱电源科技有限公司

# Guangdong Done Power Technology Co.,Ltd

### **SPECIFICATION**

CUSTOMER					
MODEL NO.		DL-30W-MPC			
VERSION				V1. 0	-(3-
SAMPLE DATE				26	3,12
		Cl	JSTOMER	1/1/2	
TESTED BY CHECK APPROVE		APPROVE			
			45	H	
CUSTOMER REMARKS					
Please return	to us one cop	oy of "SPECIFICA	TION FOR API	PROVAL" with	h you approved signature.
MANUFACTRUE					
EDIT CHECK APPROVE			APPROVE		
深泉 17:26:36 +08'00'		数字签名者: 张鸿生 DN: cn=张鸿生, o, ou, email=978425630@qq.com, c=<无 日期: 2021.01.11 17:28:00 +08'00'			

Guangdong Done Power Technology Co., Ltd 广东东菱电源科技有限公司

No. 3-1&3-2, Kanglong 3rd Road, XinMao Industry Zone, Henglan Town, Zhongshan City, Guangdong Province, P. R. China Post code:528478 地址: 广东省中山市横栏镇新茂工业区康龙三路 3 号之一之二 邮编:528478 TEL:0760-89838399 89838379 FAX:0760-89831157 89838396



Product type	DONE WATERPROOF LED DRIVER		
Product series	DL-30W-MPC	REV.	1.0

# ■ VERSION

DATE	CAUSES OF CHANGE	REV.	СНЕСК
2021.01.11	Initial version.	V1.0	数字签名者: 张鸿生 生 DN: cn=张鸿生, o, ou, email=978425630@qq.com, C=< 无 日期: 2021.01.11
		E.P	
	13-04		



Product type	DONE WATERPROOF LED DRIVER		
Product series	DL-30W-MPC	REV.	1.0

### ■ FEATURES

- ♦ Class II structure
- ♦ Input Voltage:100-277V ~ 50/60Hz
- ♦ Input 230Vac, full load output, Eff. > 87%
- $\diamond$  Lightning surge : differential mode L-N Class  $\Pi$  +/- 4 KV ( 2 ohm ) refer to IEC61000-4-5 2014
- $\diamondsuit$  Hrough The double 85 Test (15 天) @230Vac Full load
- ♦ Derive the LED driver I/P-O/P pressure can reach 1500Vac last 60S
- ♦ life design warranty for 3years
- ♦ A Applied in: Street lamp, project-light lamp, wash wall lamp or other outdoor lamps and lanterns

### ■ TYPICAL APPLICATIONS

Outdoor household lighting. Outdoor commercial lighting.

Outdoor commercial lighting



Model	AC Input	Output Voltage	Output Current	Efficiency
induc.	Acampan	Carput Foliage	output current	230Vac
DL-30W-C600-MPC		25~50Vdc	600mA	
DL-30W-C750-MPC	100-277~ 50/60Hz	20~42Vdc	750mA	>87%
DL-30W-C900-MPC		20~36Vdc	900mA	

### Remark:

1. Default tested at 230Vac,full load with 30 minutes,Ta:25°C.





Product type	DONE WATERPROOF LED DRIVER		
Product series	DL-30W-MPC	REV.	1.0

# ■ SPECIFICATION

### **♦ INPUT**

Input voltage range	90 - 305Vac
Frequency	47/63Hz
Power factor(PF)	≧0.95@230Vac Full Load
Total harmonic distortion ( THD )	≤12%@230Vac Full Load
Input current	Iin<0.5A @100Vac Full Load
Inrush current (typ.)	Cold start (25°C)<70A @230Vac

### **♦ OUTPUT**

Model	DL-30W-C600-MPC	DL-30W-C750-MPC	DL-30W-C900-MPC
Rated current	600mA	750mA	900mA
Current range	528~642mA	660~802mA	792 <b>~963mA</b>
Output voltage range	25~50Vdc	20~42Vdc	20 <b>~36Vdc</b>
Rated output power	30.0W	31.5W	32.4W
No load voltage	65VdcMAX	55VdcMAX	53VdcMAX
Efficiency(Typ.)		87%@230Vac Full Load	
Output current ripple ( LED )	<50%		
Accuracy off output current	±7% remarks4)		
Line regulation	±3%		
Load regulation	±5%		
Setup time	<1000ms @ 115Vac full load <500ms @ 230Vac full load		



Product type	DONE WATERPROOF LED DRIVER		
Product series	DL-30W-MPC	REV.	1.0

### **♦ Protection**

Over Load protection	Protection mode: hiccup restart mode, automatic recovery after removal of abnormal load conditions.
	CONDITIONS.
Short Circuit Protection	Doze mode, can automatically recover after abnormal conditions are removed.
Over Voltage protection	Protection mode: hiccuping or clamping in output maximum voltage ,Production
Over Voltage protection	undamaged, When troubleshooting, Normal operation of power supply.

#### Remarks:

- 1. All specifications are tested at 230Vac (50Hz), rated load, and Ta:25°C.
- 2. Including setting error, linear adjustment rate and load adjustment rate.
- 3.Constant current mode operates under rated output voltage of 50%~100%, suitable for LED and other related industries
- 4.when the input voltage of DL-30W-C600/750/900-MPC is 100-120VAC, the accuracy of output current is-12% to 7%.

### ■ ENVIRONMENT

Working temperature	-40 ~ +55°C (Refer to "Derating Curve")
Working humidity	20 ~ 95% RH,non-condensing
Storage	-30~+85°C, 10 ~ 95% RH
temperature/humidity	
Resistant to vibration	10 ~ 500Hz, 5G 12min./1cycle, period for 72min. each along X, Y, Z axes
High-pot test	I/P-O/P:1.500KVAC
Insulation resistance	I/P-O/P:100M Ohms / 500VDC / 25°C/ 70% RH
MTBF	100K hrs min. MIL-HDBK-217F (Ta=25°C)

# ■ SAFETY & EMC

Safety		
EMC	/	
Surge level	difference module L-N Class II +/- 1 KV ( 2 ohm ) (IEC61000-4-5 2014)	
Leakage current	<0.7mA	

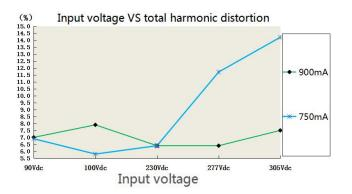
#### Remarks:

The power supply is considered as a component that will be operated in combination with final equipment. Since EMC performance will be affected by the complete installation, the final equipment manufacturers must re-qualify EMC Directive on the complete installation again.

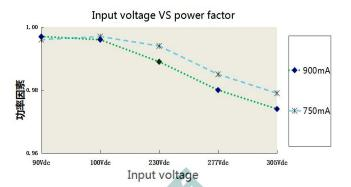


Product type	DONE WATERPROOF LED DRIVER		
Product series	DL-30W-MPC	REV.	1.0

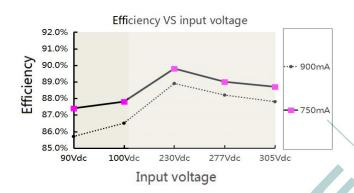
### Input voltage VS total harmonic distortion



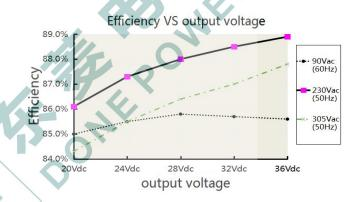
## Input voltage VS power factor



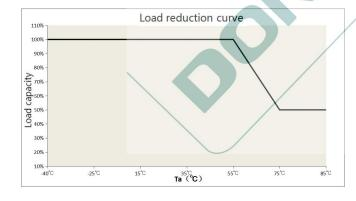
# ■Efficiency VS input voltage



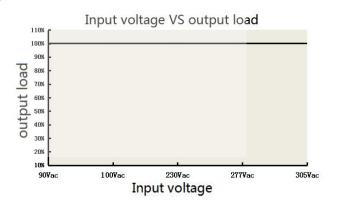
# ■ Efficiency VS output voltage (DL-30W-C900-MPC)



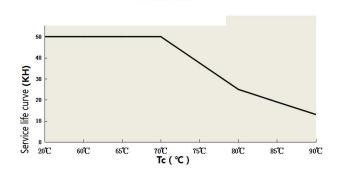
### ■Load reduction curve



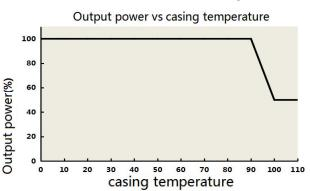
# Input voltage VS output load



## Service life curve



# Output power vs casing temperature



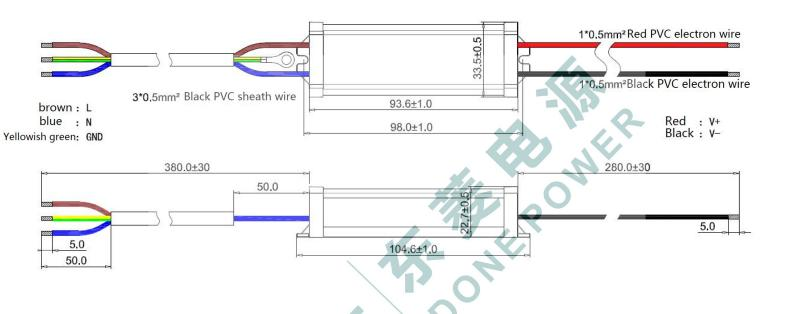


Product type	DONE WATERPROOF LED DRIVER			
Product series	DL-30W-MPC	REV.	1.0	

# ■ MACHINE SIZE MAP

Sise ( mm ) L104. 6\*W33. 5\*H22. 7

Case model: 2M09A unit:mm



## ■ WEIGHT

